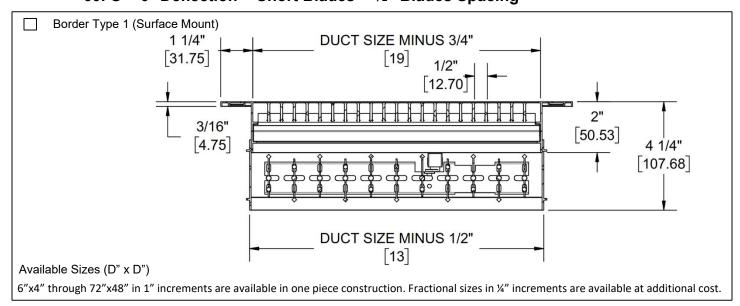


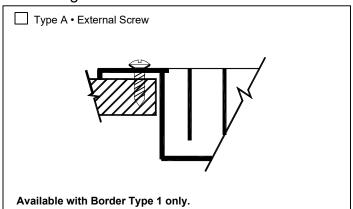
Submittal

Bar Return • Heavy Duty Gym Grille Aluminum

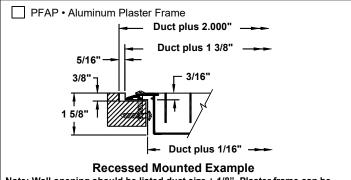
Models: 60FL • 0° Deflection • Long Blades • ½" Blades Spacing 60FS • 0° Deflection • Short Blades • ½" Blades Spacing



Fastenings



Mounting Frames



Note: Wall opening should be listed duct size + 1/8". Plaster frame can be installed as either surface mount or recessed.

Accessories (Optional) Check Neck mounted opposed blade damper (extruded alumnum) Standard Finish: #26 White DS • Debris Screen (1/4" square mesh – galvanized steel) Other: Other:

General Description -

- Models 60FL and 60FS are for use in locations where an unusually strong, impact resistant return grille is required.
- Optional opposed blade damper has slide adjustment accessible at face of grille.
- One set of 0° fixed blades.
- Support bars 6" on center.
- Material is extruded aluminum.
- Plaster frame must be ordered as a separate line item.

This submittal is meant to demonstrate general dimensions of this product. The drawings are not meant to detail every aspect of the product. Drawings are not to scale. Titus reserves the right to make changes without written notice.